

## Gas Discharge Tube (GDT) Data Sheet

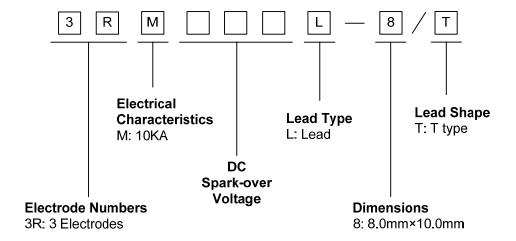
## **Features**

- Provide ultra-fast response to surge voltage from slow-rising surge of 100V/s to rapid-rising surge of 1KV/µs.
- Stable breakdown voltage.
- High insulation resistance.
- Low capacitance (≤2pF)
- High holdover voltage
- Large absorbing transient current capability.
- Size: 8.0mm\*10.0mm
- Storage and operating temperature: -40°C ~ +85°C
- Meets MSL level 1, per J-STD-020
- Safety certification: UL: E244458

## **Applications**

- Repeaters, Modems.
- Telephone Interface, Line cards.
- Data communication equipment.
- Line test equipment

## **Part Number Code**



## Marking

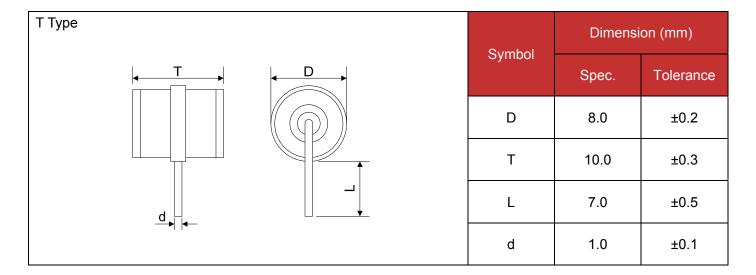
**B**: BrightKing Logo 3RM090-8: Device Marking Code

YXXX : Date Code





#### **Dimensions**



## **Electrical Characteristics**

Part Number	DC Spark-over Voltage	Maximum Impulse Spark-over Voltage	Nominal Impulse Discharge Current	Alternating Discharge Current	Impulse Life	Minimum Insulation Resistance		Maximum Capacitance	Device Marking
	100V/s	1000V/µs	8/20µs 10times	50Hz,1sec	10/1000μs 100A	Test Voltage	(GO)	1MHz (GΩ)	Marking Code
	(V)	(V)	(KA)	(A)	(times)	DC(V)	(3==)	(pF)	
3RM075L-8/T	75±20%	700	10	10	300	25	1.0	2.0	3RM075-8
3RM090L-8/T	90±20%	700	10	10	300	50	1.0	2.0	3RM090-8
3RM150L-8/T	150±20%	700	10	10	300	100	1.0	2.0	3RM150-8
3RM200L-8/T	200±20%	700	10	10	300	100	1.0	2.0	3RM200-8
3RM230L-8/T	230±20%	700	10	10	300	100	1.0	2.0	3RM230-8
3RM350L-8/T	350±20%	850	10	10	300	100	1.0	2.0	3RM350-8
3RM400L-8/T	400±20%	850	10	10	300	100	1.0	2.0	3RM400-8
3RM470L-8/T	470±20%	950	10	10	300	250	1.0	2.0	3RM470-8
3RM600L-8/T	600±20%	1300	10	10	300	250	1.0	2.0	3RM600-8
3RM800L-8/T	800±20%	1500	10	10	300	250	1.0	2.0	3RM800-8

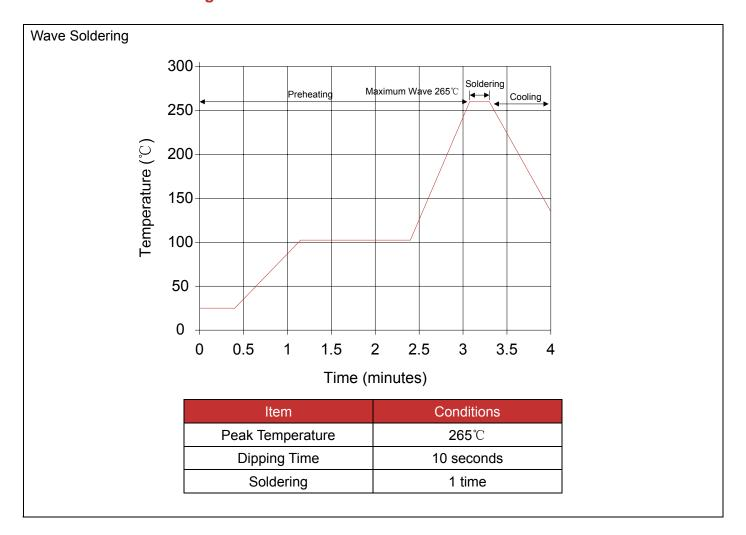


# Electrical Ratings

Items	Test Condition/Description	Requirement
DC Spark-over Voltage	The voltage is measured with voltage ramp dv/dt=100V/s. Test is between each side electrode and center electrode.	
Maximum Impulse Spark-over Voltage	The maximum impulse spark-over voltage is measured with voltage ramp dv/dt=1000V/µs. Test is between each side electrode and center electrode.	
Impulse Discharge Current	Maximum surge current that can be applied through center electrode with 8/20µs waveform, for 10 times with 3min interval time, which will be equally divided between each side electrode to center electrode, without causing the DC breakdown voltage to change more than 25% from its initial measured value.  Crest value  100 90 10 8µs Time Impulse Width	To meet the specified value
Alternating Discharge Current	Rated RMS value of AC current at 50Hz, 1 sec. for 10 times with interval time 3 min. DC spark-over voltage shall not change more than ±25% from its initial value. Test is between each side electrode and center electrode. IR>10 <sup>8</sup> ohms (-20%, +30% for 70~90V).	
Insulation Resistance	The resistance of gas tube shall be measured between each side electrodes and center electrode.	
Capacitance	The capacitance of gas tube shall be measured between each side electrodes and center electrode.  Test frequency: 1MHz	



# **Recommended Soldering Conditions**



## **Packaging**

